



PCC440B

Prime Power: 320KW/400KVA Standby Power: 350KW/438KVA Voltage: 400VAC Powered by Cummins QSNT-G3 Engine

Genset Performance

- 230/400VAC, 50Hz, 0.8PF, 3 Phases 4 wires
- Frequency drop ≤3%
- Voltage regulation ≤0.3%
- The steady state frequency ≤0.5%
- The steady state voltage deviation ≤±1%
- The transient frequency deviation ≤+10% ≤-15%
- The transient voltage deviation ≤+20% ≤-15%
- Frequency recovery time ≤3S
- Voltage recovery time ≤1S(Voltage±3%)
- THF (Telephone Harmonic Factor) <3
- TIF (Telephone Influence Factor) <50
 Comply to Standard NEMA MG1-22.43
- Built-in vibration isolator with high performance on shock absorption.

Standard Configuration

- Cummins Engine
- Brushless synchronous alternator
- POWERTEC intelligent controller
- 40°C standard ambient temperature
 (50°C Optional)
- Molded case circuit breaker (3P)
- Float battery charger
- Battery connect wire
- Steel base frame
- Silencer, bellows, exhaust bend
- Manual book and files

Optional Items

- Starting batteries
- Fuel tank
- Oil-water separator
- Sensor for low coolant level, low fuel/oil level
- Automatically monitoring & controlling system of city power
- Coolant heater
- Oil heater
- Heat exchanger--Water cooled tower system
- Soundproof canopy
- Trailer
- 20GP or 40HQ container type canopy
- Design and construction of environmental protection
- Engineering for the Genset room

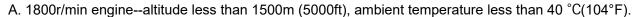


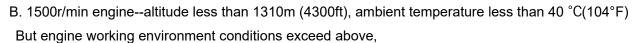
Equipment Instruction



Diesel Engine

- Model: Cummins QSNT-G3
- Construction: replaceable wet type cylinder block has excellent radiation. Mature standard spare parts commonly apply to other engine in this series. Cylinder block and head will have no fault with the designment of internal oil passage and compact structure
- Cooling system: Adopt gear centrifugal water pump to cool down water temperature. With large flow channel designmeng, it has good cooling performance;
- Fuel system: Cummins patented technology (PT) fuel system optimizes combustion and reduces emission;
- Environment: The engine can work normally under the following conditions without de-rating:





the engine output power will de-rate 4% as altitude increase each 300m(1000ft) at the altitude is higher than 1500m (5000ft),

Also it will de-rate 2% as temperature increase every 11 $^{\circ}$ C(1% de-rating ,when temperature increase each 10 $^{\circ}$ F). in the ambient temperature is higher than 40 $^{\circ}$ C(104 $^{\circ}$ F)



- Optional brands: Stamford / Marathon / Faraday / Engga / Mecc Alt
- Brushless, 4 pole rotating magnetic field, single bearing with protective cover.
- Insulation: H Class.
- IP Class: IP23
- Cooling system
- AC exciter, rotate rectifying
- Rotor and exciter made with high temperature insulating resin, to satify tough environment.
- Rotor dynamic balancing complys for BS5625, class 2.
- Sealed with advanced lubricating grease to prolong life of bearing.





Notes: Above data of alternator comes from Stamford. Specification may alternated without advance notice.

Intelligent Control System



Standard Meters

- 3 phases voltage: Ua, Ub, Uc
- Frequency F1
- Apparent power PR
- Power factor PF
- Coolant temperature WT
- Temperature °C display
- Oil pressure OP
- Engine speed

- 3 phases current: La, Lb, Lc
- Active power PA
- Power factor PF
- Temperature °C display
- KPa/Psi/Bar display
- Battery voltage V
- Running Hour
- Starting timer:(999999)



Standard Protection

Genset Protection

Programmable I/O signal

Engine Protection

- Stop for over speed
- Low oil pressure
- High Coolant temperature
- Sensor fail

Alternator Protection

- Over Voltage
- Over current
- Voltage signal lost

Control System Components

- Manual/auto/stop/start
- Setting button
- Fault status indicators

- Emergency stop
- Alarm for low/high battery voltage
- Low battery voltage
- Fail to start/Cranking fail
- Over Voltage
- Over frequency
- Under frequency
- Screen menu selection button
- Emergency stop button
- Digital displayer



Communication Interface

(Option)

■ International standard MODBUS communication protocol RS232/ RS485 is suitable for remote control and monitor; It is easy integrated with SCADA;.

Notes: Above data of controller comes from POWERTEC GC6110. Customized solutions is available as required

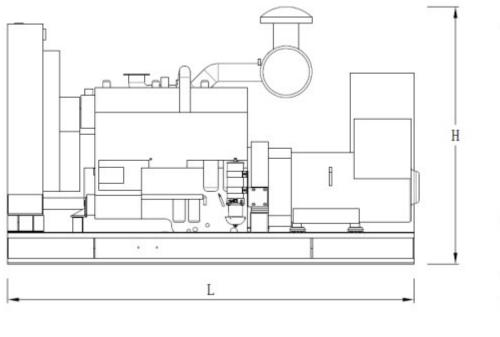
Data sheet of Genset

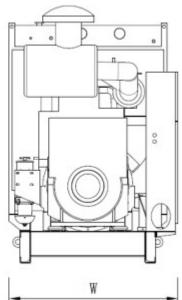


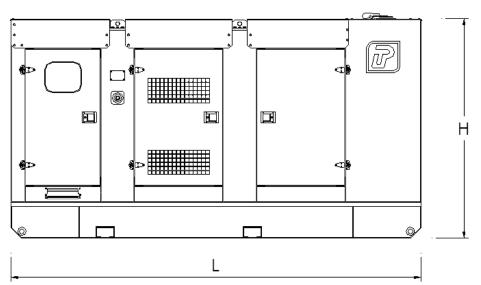
Genset				
Model	PCC440B			
Prime Rating (kw)	320			
Standby Rating (kw)	350			
Rate voltage(V)	400			
Rate current(A)	577			
Power factor	0.8			
Frequency(Hz)	50			
Engine				
Engine Model	QSNT-G3			
Gross Engine output-Prime (kw)	358			
Gross Engine output-Standby (kw)	392			
Bore * stroke (mm)	140*152			
Cylinders and structure	6 In line			
Displacement(Liter)	14			
Compression Ratio	16.7:1			
Intake way	Turbocharged/Air-Air intercooler			
Max intake resistance (KPa)	6.2			
Air intake (m3/h)	1706			
Max exhaust back pressure (KPa)	10			
Exhaust gas flow (m3/h)	3550			
Exhaust temp (°C)	489			
Cooling way	Water Radiator & Fan			
Fan exhaust flow (m3/min)	500			
Coolant capacity (L)	66			
Highest water temperature(°C)	100			
Minimum air opening to room (m2)	2.4/1.6			
Thermostat range (°C)	82-94			
Max oil temperature (°C)	121			
Lubrication system oil capacity (L)	38.6			
Rate load fuel consumption(L/H)	87			
Standard Governor/Class	Electronic			
Alternator				
Rated Voltage(V)	400/230			
Output Way	3 Phases, 4 wires			
Rated power factor	0.8			
Exciter	Brushless, Self-exciter			
Max voltage regulation	±1%			
Phase	3			
Protection class	IP21-23			
Insulation class	Н			
Controller				
Brand	POWERTEC GC7110.2			

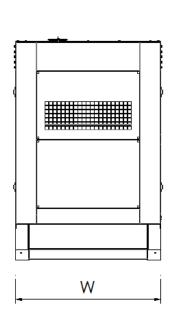
Dimension and Weight











Туре	Dimension (mm) (L*W*H)	Weight (kg)	Fuel Tank Capacity (L)
Open Type	3200*1301*1815	3000	-
Silent Type	4300*1594*2250	4800	900

Contact Us

Powertec Generator System Inc.

Add: Danshui Yanna Industry Zone, Huiyang, Huizhou, Guangdong, China

Tel: +86 752-3911119 / 3911118

Fax: +86 752-3911110 **Web:** www.powertec.com.cn

Email: powertec@powertec.com.cn